

HOPE NOV

FaithWeaver NOW weaves 3 fundamental ministry elements together to create a lasting impact for kids, families, and your church:

- Explore the entire Bible every 3 years
- ▶ Engage kids through proven, Jesus-style teaching methods
- Empower family conversation by synchronizing all age levels



Tested and approved by thousands of churches and families

10 age levels (Infants-Adult) so the entire family can study the same Bible passage at the same time.



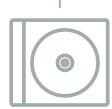
Teacher Packs

Age-appropriate Teacher Packs include:



Teacher Guide

Age-level insights and Bible backgrounds help leaders make a clear Jesus connection for kids.



Audio CD

Fun music, cool sound effects, dramatic Bible skits, and more!



FamilyConnect®

Take-home pages give parents an easy discussion starter.

Plus:



Student Books

Colorful student books for Infants-Middle School and handbooks for Sr. High-Adult include engaging take-home activities each week.



Digital Copies

PDFs of Director Manual, Teacher Guides, and FamilyConnect® with customizable Teacher Guide. Quick electronic access to lesson content for teachers and substitutes.





FAITHWEAVER NOW

David Becomes King

2 Samuel 5:1-5; Psalm 37

hildren whose parents provide for their needs and give them love and attention can view God as a heavenly being with characteristics like a father. These children can easily trust God to meet their needs, just as they trust their parents. However, children who have experienced abusive relationships may need extra guidance as they learn to trust adults as well as God. Use this lesson to help children know they can count on God.

LESSON	WHAT CHILDREN DO	SUPPLIES	EASY PREP
Getting Started	Welcoming Song Sing or listen to praises for God.	signal, CD player Teacher Pack: CD	
2 Key Verse Activity	Powerful Help Move a table alone and with helpers.	Bible, table	
3 Bible Exploration	Theo's News Find out what a clock has to do with today's Scripture.	Surprise Box (any box will do), Theo puppet, clock with hands and numbers, CD player Teacher Pack: CD	Put the clock inside the Surprise Box, and hide the box where it's easily accessible.
	Bible Time: God Helps David Count on others to help them, and learn how David counted on God's help.	Bible, My Bible Playground, one 6-inch piece of yarn per child Teacher Pack: jewel stickers	Remove the Lesson 1 pages from each My Bible Playground student book.



Pre-K & K/Ages 5 & 6

Lesson 1

 Fall Quarter

Lesson 1

ONE-POINT LEARNING!

Using repetition, kids really learn the one God-focused Bible Point each week!

►Bible Point We can count on God.

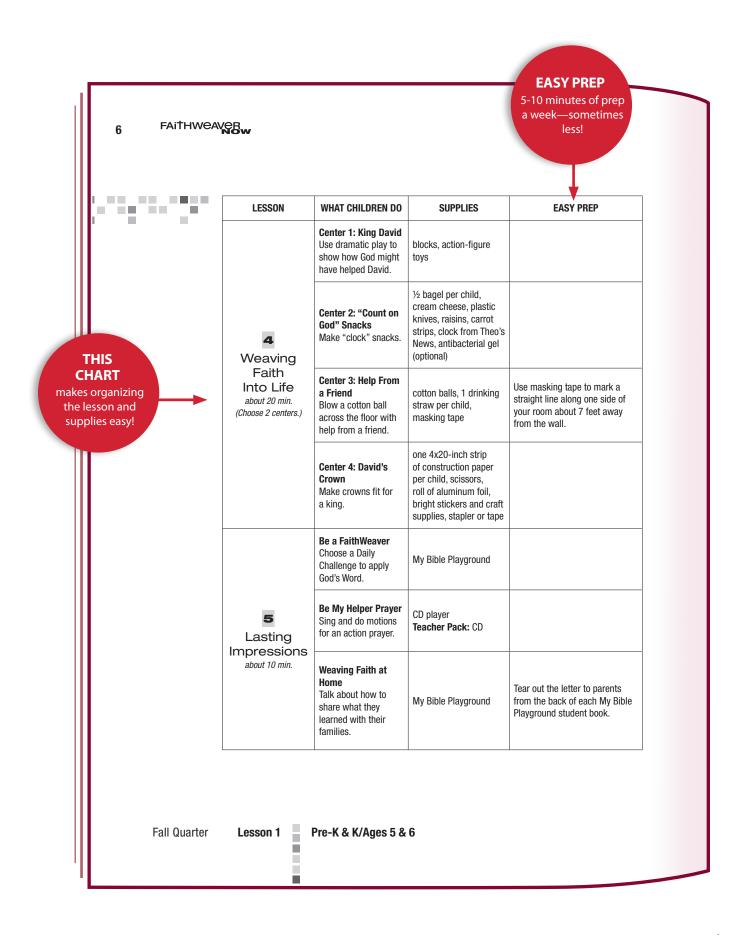
Key Verse God is our help (adapted from Psalm 46:1).

Weaving Faith Into Life

Children will count on God to take care of them.

REAL-LIFE APPLICATION in every lesson!







David Becomes King

2 Samuel 5:1-5: Psalm 37

he relied on God, God rewarded him and Israel with prosperity.

BIBLE BACKGROUND FOR LEADERS

David wrote Psalm 37, which describes his trust in God even when he was surrounded by enemies. In this psalm, David says to "delight yourself in the Lord and he will give you the desires of your heart" (Psalm 37:4). This could have been the theme of David's life.

The Jesus Connection -

Through Jesus, God showed us how to take every step of life relying on him. Because of Jesus' courage, we can believe that trusting God will always be worth it!

What past experience has God used to teach you how to rely on him?

God has a wonderful way of not letting teachable moments in our lives go to waste. What is God using to teach you right now?

Ask God for wisdom to see and strength to move forward with faith, knowing that he'll always have everything you need. You can write your prayer here.

	_	 	_	

Lesson 1

 Fall Quarter

David Mourns King Saul

We begin this quarter of Old Testament studies with the anointing of David as king of Israel. Many years earlier, Israel's first king, Saul, had turned from the Lord, and God had selected David to succeed Saul. For years after that, Saul sought to have David killed. However, David had refused to act against Saul or to become king until he was certain of God's timing. He had lived a difficult life, almost as an outlaw. Now Saul was dead; after being wounded in battle, he had taken his own life. In fact, Saul and three of his sons, including David's friend Jonathan, had died in the same battle (1 Samuel 31:1-6). So the door was wide open for David to become king of Israel.

David didn't rejoice when he learned of the deaths. Instead he and all his men mourned and wept the entire day (2 Samuel 1:1-12). David even wrote a song in honor of Saul and Jonathan, which can be found in 2 Samuel 1:19-27. He was truly saddened that their lives had ended as they did.

Uniting the Kingdom

David was made king of Judah. Israel followed Abner, the commander of Saul's army, who made Ish-Bosheth, a son of Saul, king over Israel (2 Samuel 2:1-9). After years of much fighting, intrigue, and bloodshed, Ish-Bosheth was murdered, and the leaders of Israel came to David to make him king over them.

David Leads Israel

David was 37 when he became king over all Israel. He had first been anointed to succeed Saul many years earlier, while still in his teens. After his long, patient wait, David was able to lead Israel to great prosperity, fend off the Philistines, and expand the boundaries of Israel during his reign. David wasn't perfect, but as

give teachers a deeper understanding of the Scripture for their own spiritual growth!

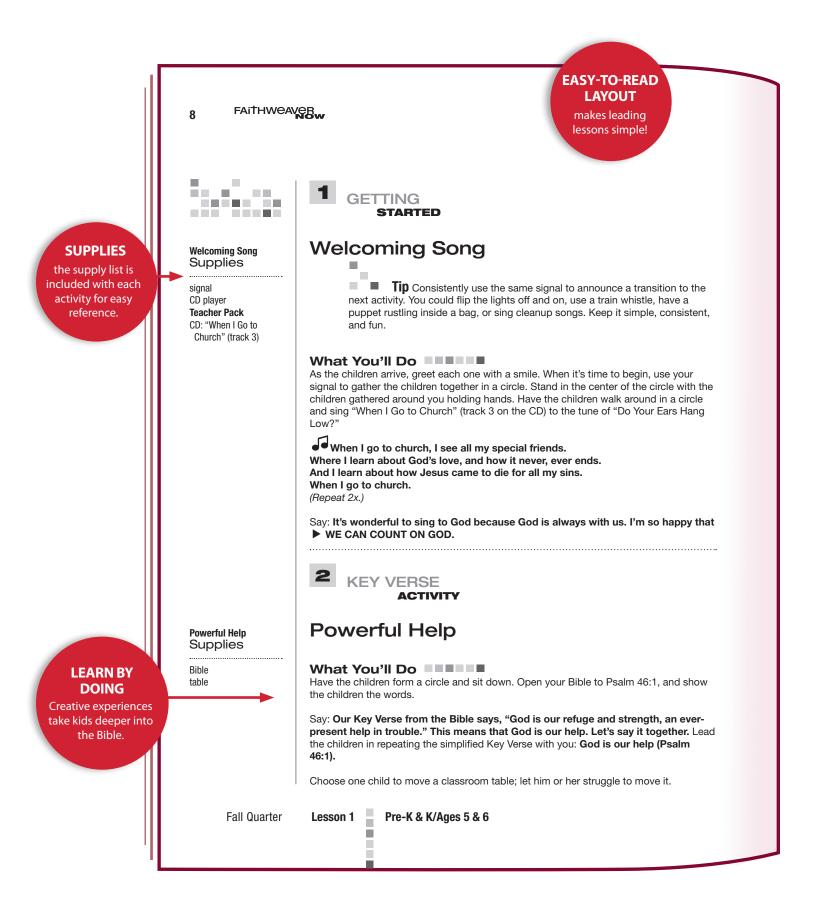
BIBLE BACKGROUNDS

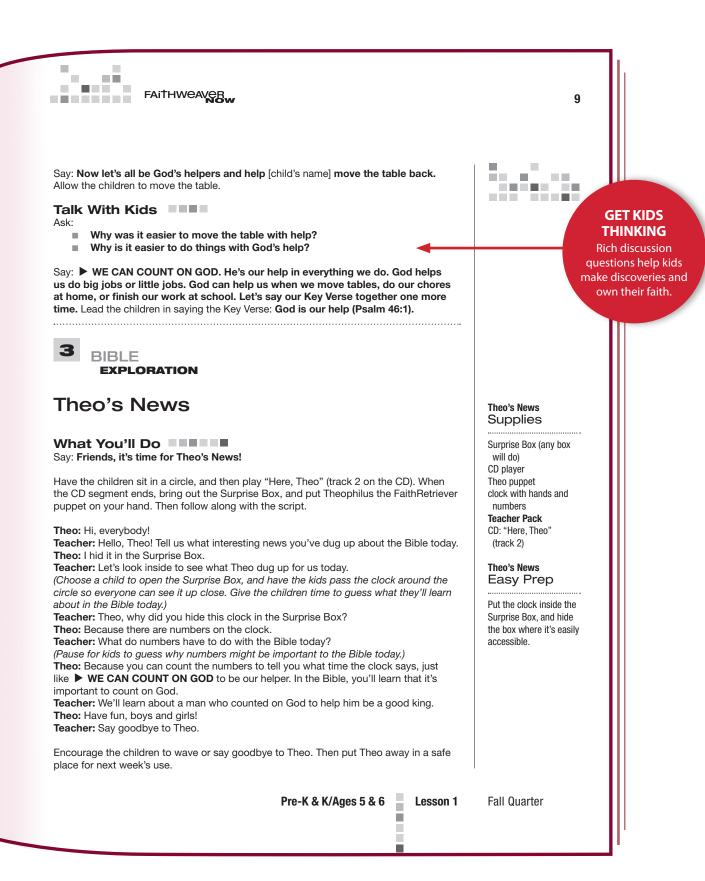
> **JESUS** CONNECTION

and life application of the lesson—to help teachers reflect and pray!

Pre-K & K/Ages 5 & 6

ТО ТОР





10 FAITHWEAVER



Bible Time: God Helps David Supplies

Bible

My Bible Playground one 6-inch piece of yarn per child

Teacher Pack jewel stickers

Bible Time: God Helps David Easy Prep

Remove the Lesson 1 pages from each My Bible Playground student book.

Bible Time: God Helps David

What You'll Do

Open your Bible to 2 Samuel, and show the children the words.

Say: We learn in the Bible today that ▶ WE CAN COUNT ON GOD. Have kids repeat the Bible Point after you. Counting on God means that we can depend on God to help us and to always be here for us.

Give each child a piece of yarn. Have children try to tie the yarn into a knot, using only one hand.

Ask:

- If you can't tie a knot, what could you do? Give the children about two minutes to come up with some solutions and help each other tie a knot.
- Who did you count on to help you tie a knot?
- Who are people you can count on to help you at school or home?

Say: We need help doing lots of things. We might count on our parents, brothers or sisters, teachers, or friends to help us. ► WE CAN COUNT ON GOD to help us, too. God helps us at home, at school, and at church—everywhere we go.

Give each child Lesson 1 from My Bible Playground, and have kids write their names on their papers. Also hand out the jewel stickers.

Say: In the Bible, we learn about how David became a king. I'm going to tell you what happened, and you'll copy the motions that I do. Have children do the motions in parentheses with you as you read the following.

God had told David many years earlier that he would be king. (pretend to put a crown on your head)

But mean King Saul tried to have David killed. (pretend to put your arms up against an attacker)

And David spent many years running from Saul. (run in place)

After Saul died, the people asked David to be the king of Israel. (lie down on the floor to pretend to be dead like Saul, and then jump up as David)

Being a king is a big job, and David needed help. (look around as though looking for help)

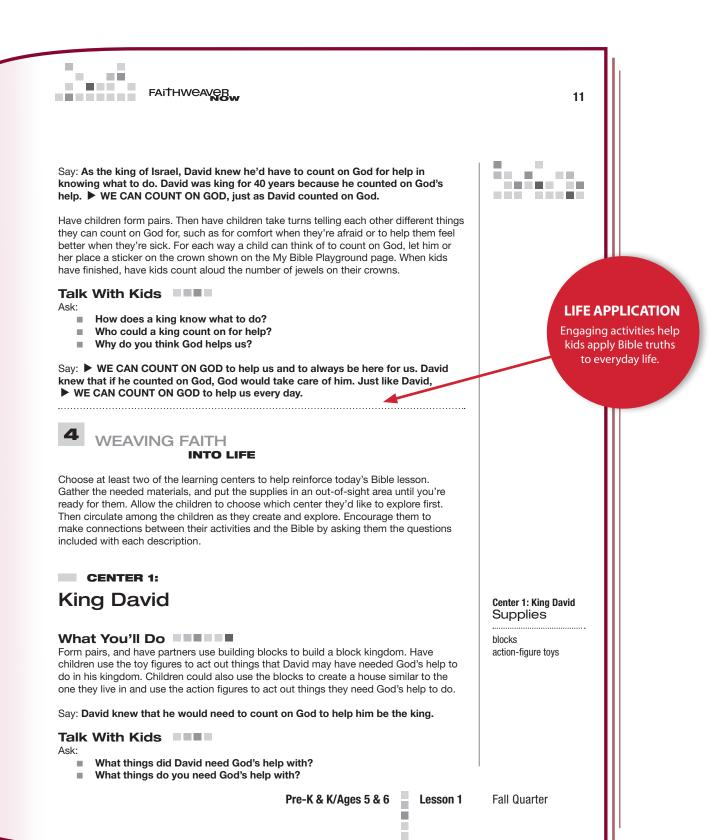
David needed someone he could count on who was wise. David prayed to God. (put your hands together in prayer)

Fall Quarter

Lesson 1

Pre-K & K/Ages 5 & 6





12 FAITHWEAVER



Center 2: "Count on God" Snacks Supplies

½ bagel per child cream cheese plastic knives raisins carrot strips clock from Theo's News antibacterial gel (optional)

ALLERGY ALERT

Center 3: Help From a Friend Supplies

cotton balls 1 drinking straw per child masking tape

Center 3: Help From a Friend Easy Prep

Use masking tape to mark a straight line along one side of your room about 7 feet away from the wall.

Say: David knew he could count on God, and WE CAN COUNT ON GOD, too.

CENTER 2:

"Count on God" Snacks

What You'll Do

Place the clock where kids can see it. Have children wash their hands (or use antibacterial gel). Remind children that just as we count on clocks to help us tell the time, **WE CAN COUNT ON GOD** to be our helper anytime. Show the children how to spread cream cheese on their bagel halves, add raisins for the numbers on the clock, and add two carrot strips for the hands on the clock. Have children ask one another, "What time is it?" while other children respond, "Time to count on God."

Say: WE CAN COUNT ON GOD to be our helper, at any time of the day or night. This week as you look at the clocks in your house, remember that God is our help and you can count on him every minute of every day.

Give thanks to God for the treats, and encourage children to enjoy their "clock" snacks.

CENTER 3:

Help From a Friend

What You'll Do

Have children form pairs. Give each pair one cotton ball and two drinking straws. Instruct each pair to stand about 4 feet from the masking-tape line. Have partners take turns getting on the floor and using a straw to blow a cotton ball across the floor to the line. Then have each pair work together to blow the cotton ball across the line.

Talk With Kids ■■■■

Ask:

- Was it easier to blow the cotton ball by yourself or with your partner? Why?
- How do you feel when you have a friend to help you with a job?

Say: We feel good when someone helps us do our job, especially if the job is a hard job to do. ▶ WE CAN COUNT ON GOD to help us, whether our jobs are big or small.

Fall Quarter

Lesson 1

Pre-K & K/Ages 5 & 6





FAiTHWEAVER NOW

13

CENTER 4:

David's Crown

What You'll Do

Say: When David became king, he sat on a throne, was given a royal robe, and wore a beautiful crown. Only the king could wear this crown. The king was the special leader. David was a very special leader because he counted on God for help, and God was always with David. Let's make a crown and pretend we're kings who count on God.

Give each child a strip of construction paper. Let them cover the paper with aluminum foil and then decorate their crowns by attaching colorful stickers and craft supplies. Staple or tape each child's crown to fit his or her head.

Talk With Kids

Ask:

- What's it like to wear a crown like a king?
- How can you count on God like David did when he was king?

Say: Wear your crown home and when people ask you why you have a crown on, tell them it's because ▶ WE CAN COUNT ON GOD.



ASTING

IMPRESSIONS

Be a FaithWeaver

What You'll Do

After the children have cleaned up their centers, bring everyone back to a circle area on the floor. Review the lesson activities and the Bible Point, and then encourage the children to share what they remember about the Bible today.

Also use this time to challenge kids in their faith. Encourage them to choose a Daily Challenge for applying today's lesson to their lives this week. Use this challenge for encouraging your children's growing relationships with Jesus.

Talk With Kids

Say: Today we learned that ▶ WE CAN COUNT ON GOD. I'd like each of you to choose a Daily Challenge to help you remember that you can count on God this week.

Center 4: David's Crown Supplies

one 4x20-inch strip of construction paper per child scissors roll of aluminum foil bright stickers and craft supplies stapler or tape

Be a FaithWeaver Supplies

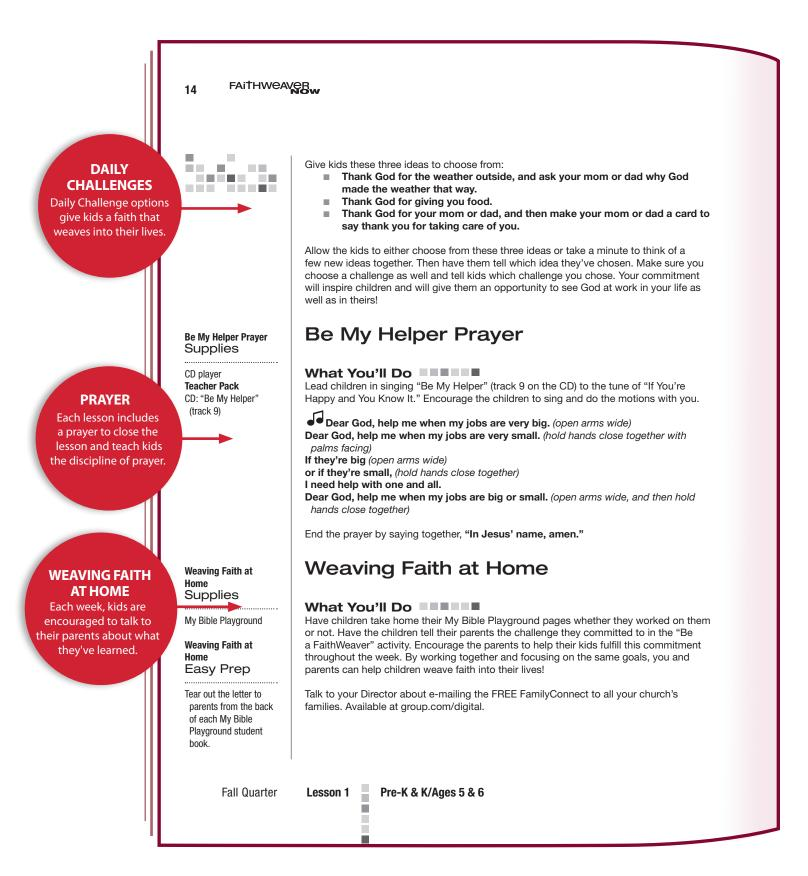
My Bible Playground

Pre-K & K/Ages 5 & 6

Lesson 1

Fall Quarter





ORDER TODAY!

Shop now by contacting your favorite curriculum supplier

