


Matt Williams General Editor

Forgiveness OF JESUS





BIBLE STUDY for Individuals or Groups



The Deeper Connections Series

The Miracles of Jesus
The Last Days of Jesus
The Forgiveness of Jesus
The Life of Jesus

Deeper CONNECTIONS

Forgiveness OF JESUS

Six In-depth Studies Connecting the Bible to Life

Matt Williams

General Editor



Deeper Connections: The Forgiveness of Jesus Leader's Guide

Copyright © 2009, 2017 Matt Williams

Hendrickson Publishers Marketing, LLC

P. O. Box 3473, Peabody, Massachusetts 01961-3473

www.HendricksonRose.com

All rights reserved. No part of this book may be reproduced or transmitted in any form or by any means, electronic or mechanical, including photocopying, recording, or by any information storage and retrieval system, without permission in writing from thepublisher.

All Scripture quotations, unless otherwise indicated, are taken from the Holy Bible, New International Version [®]. NIV[®]. Copyright [®] 1973, 1978, 1984 by International Bible Society. Used by permission of Zondervan. All rights reserved.

Hendrickson Publishers Marketing, LLC is in no way liable for any context, change of content, or activity for the websites listed. Inclusion of a work does not necessarily mean endorsement of all its contents or of other works by the same author(s).

Interior design by Mark Sheeres

Printed in the United States of America

Contents

or Starters	
Preface	
Session 1	The Forgiving Father
Session 2	Two Aspects of Healing 18 Jesus Forgives the Paralytic (Mark 2:1–12) Prof. Susan Hecht
Session 3	Spiritual Sight
Session 4	Hope for Sinners
Session 5	A Second Chance
Session 6	Released to Forgive

This Leader's Guide accompanies the Deeper Connections: The Forgiveness of Jesus 6-Session DVD-Based Bible Study



ISBN 9781628624403

with Deeper Connections: The Forgiveness of Jesus Participant's Guide



ISBN 9781628624410

For Starters

Thanks for choosing this DVD curriculum. Please take two or three minutes to read this helpful information before you begin. It should answer most questions you may have.

What's on the DVD?

- Six video sessions featuring six different Bible teachers and a series host. Each session includes an introduction filmed in Israel and two video teaching segments, for a total of approximately 25-30 minutes of video per session.
- Previews of other products your group might want to consider sometime in the future.

What Other Materials Are Needed for a Successful Small Group?

- Television monitor
- DVD player
- · Watch or clock with which to monitor time
- Participant's Guide (one per group member)
- Leader's Guide. Free PDF download at www.HendricksonRose.com/forgivenessofJesusguides
- Bible: Old and New Testaments (one per group member)
- Pen or pencil for everyone



Good to Know

• Each session is planned for approximately 60 minutes (typically the time limit in more formal settings), but easily can be expanded depending on a group's specific situation. See, for example, the table below which compares a 60-minute and a 75-minute session. As leader, determine beforehand the amount of time you will allot for discussion. It is very important to keep track of time and end discussions on schedule, even if they are going well. It is always better to stop a good discussion than to allow it to continue too long.

Timeline of a typical study	60-minute session	75-minute session	
Introduction from Israel	2	2	
Read Bible and pray	4	4	
Making Deeper Connections to the Bible: Video Teaching #1	16	16	
Video Discussion #1	15	22	
Connecting the Bible to Life: Video Teaching #2	8	8	
Video Discussion #2	15	23	

• The expanded session outlines, beginning on page 15, will help you navigate between the various DVD segments and discussion times for each session. Feel free to adapt each session to your particular group.

• The participant's guide (and a Bible) is all group members need for a complete group-study experience. The pages in each session that correspond with the video segments—in addition to providing space for taking notes—include pertinent Scriptures, explanatory historical or cultural information, quotes, and photos. The notes follow the chronology of the teacher's presentation; group members will likely be able to participate more fully in the discussion times by filling in key thoughts and comments along the way. The participant's guide also includes five personal studies per session, which allows group members to dig still deeper into the Word on their own between meetings.

Preface

We all know Christians who are bored with Bible study—not because the Bible is boring, but because they haven't been introduced to its meaning in its first-century context and how that is significant for our lives today. When we begin to understand some of these "deeper connections"—both to the first century and to the twenty-first century—our lives are transformed.

The idea for the Deeper Connections series grew out of a concern that far too many Bible studies lack depth and solid biblical application. We wanted a Bible study series that was written and taught by biblical experts who could also communicate that material in a clear, practical, understandable manner. The Deeper Connections teachers have one foot in the historical, biblical text and the other in the modern world; they not only have written numerous books, they have many years of pastoral experience. When they teach in the local church, they often hear comments such as, "Wow, I've never heard it explained that way before." Unfortunately that's because, until recently, Bible professors usually spent most of their time writing books for other professors or occasionally for pastors, and the layperson in the church had little access to this biblical knowledge. Deeper Connections seeks to remedy this by bringing the best in biblical scholarship directly to small groups and Sunday school classes through the popular medium of DVD.

Don't be scared by the word "deeper." Deeper does not mean that these studies are hard to understand. It simply means that we are attempting to get at the true meaning of the biblical text, which involves investigating the historical, religious, and social background of first-century Jewish culture and their Greek and Roman neighbors. If we fail to study and understand this background, then we also fail to understand the deeper and true meaning of the Bible.

After making deeper connections to the biblical texts, the teachers then apply that text to life in the twenty-first century. This is where a deeper look into the text really pays off. Life-application in the church today has sometimes been a bit shallow and many times unrelated to the biblical passage itself. In this series, the practical application derives directly out of the biblical text.

So, to borrow the alternate title of *The Hobbit*, J. R. R. Tolkien's bestselling classic, we invite you to join us on an adventure to "there and back again"! Your life won't be the same as a result.

About the Video Teachers

Dr. Darrell Bock is research professor of New Testament Studies at Dallas Theological Seminary in Dallas, Texas. An editor-at-large for *Christianity Today*, he speaks and teaches on the person of Jesus both nationally and internationally. Darrell is the author of more than twenty books, including a *New York Times* nonfiction bestseller and two commentaries on the gospel of Luke.

Dr. Gary Burge is professor of New Testament at Wheaton College in Wheaton, Illinois, and a sought-after conference speaker. His experiences in Beirut, Lebanon, in the early 1970s when civil war broke out have helped him to see how valuable it is to understand the world of the Middle East in order to correctly understand the biblical world of Jesus. Gary is the author of many books, including a commentary on the gospel of John.

Dr. Scott Duvall is professor of New Testament at Ouachita Baptist University in Little Rock, Arkansas, where he has won the Outstanding Faculty Award four times. He has pastored various churches, and presently is co-pastor of Fellowship Church in Arkadelphia, Arkansas. Scott has written many books on how to interpret, preach, and apply the Bible.

Prof. Susan Hecht is instructor of New Testament at Denver Seminary in Denver, Colorado. She is currently completing a doctorate in New Testament from Trinity

Evangelical Divinity School, before which she ministered on college campuses with Campus Crusade for Christ for twenty years in Colorado, Oregon, and North Carolina. Susan has written on the topic of ministry to postmoderns.

Dr. Mark Strauss is professor of New Testament at Bethel Seminary in San Diego, California. He is a frequent preacher at San Diego area churches and has served in three interim pastorates. Mark is the author of many books, including a commentary on the gospel of Luke and *Four Portraits, One Jesus: An Introduction to Jesus and the Gospels*.

Dr. Matt Williams is associate professor of New Testament at Talbot School of Theology, Biola University, La Mirada, California. A former missionary to Spain, Matt preaches and teaches in churches throughout the United States and Spain. He is general editor of *Biblioteca Teológica Vida*, *Colección Teológica Contemporánea*, and *What the New Testament Authors Really Cared About*, and is the author of two books on the Gospels.

Host **Margaret Feinberg** (www.margaretfeinberg.com) is a popular speaker at churches and leading conferences such as Fusion, Catalyst, and National Pastors Convention. Named one of the "Thirty Emerging Voices" of Christian leaders under age forty by *Charisma* magazine, she has written more than 700 articles and a dozen books, including *The Organic God* and *The Sacred Echo*. She lives in Colorado.



The Forgiving Father

The Parable of the Prodigal Son (Luke 15:1–2, 11–24)

Dr. Matt Williams

Before You Lead

For the best experience in leading your group, it's very important to preview the introduction and both video teaching segments for session one on the DVD, plus look over the corresponding pages in *The Forgiveness of Jesus Participant's Guide*. Familiarize yourself with the session outline and gather the necessary materials. Also, if you haven't already done so, read the "For Starters" section on pages 7–9, which provides additional leader helps.

Session Outline

- I. Video Introduction (2 minutes)
- II. Bible Reading and Prayer (4 minutes)
- III. Video Teaching #1: Making Deeper Connections to the Bible (16 minutes)
- IV. Video Discussion #1 (15 minutes)
- V. Video Teaching #2: Connecting the Bible to Life (8 minutes)
- VI. Video Discussion #2 and Closing Remarks (15 minutes)

Video Introduction (2 minutes)

Play the video introduction for session one, filmed in Israel with series host Margaret Feinberg, which sets the stage for today's lesson.

Bible Reading and Prayer (4 minutes)

Read or have a volunteer read the Scripture passage noted on page 12 of the participant's guide, or together listen to the dramatized audio version on the DVD. Then pray that God would open each group member's heart to the message he has for them. You may also want to refer to the map and/or photo on the same page of the guide, which typically provides the geographical setting/location for the lesson.

Video Teaching #1: Making Deeper Connections to the Bible (16 minutes)

Before showing the first video teaching segment for session one, featuring teacher Matt Williams, you may want to familiarize group members with the "Video Teaching Notes" section on pages 13–20 and very briefly explain the various components. Encourage everyone that, just like in school, good note-taking generally results in better retention of the material.

Video Discussion #1 (15 minutes)

Pause the DVD and discuss the questions on pages 20-21 of the participant's guide. If your group has more than 8-10 members, you may want to divide into groups of 4 or 5 so that more people will be able to participate. (Do this for the subsequent discussion time as well.) Be sure to stop the discussion at the end of the allotted

time. Remember, this outline is based on a 60-minute session; adjust the number of minutes for your specific schedule.

Video Teaching #2: Connecting the Bible to Life (8 minutes)

Show Williams's second video teaching segment for session one; the corresponding notes section is on pages 22–24 of the participant's guide.

Video Discussion #2 and Closing Remarks (15 minutes)

Wrap up by discussing the application questions on pages 24–25. Before you dismiss, encourage group members to work through as much of the "Making Deeper Connections in Your Own Life" section (pages 26–29) as they can before the next session.



Two Aspects of Healing

Jesus Forgives the Paralytic (Mark 2:1-12)

Prof. Susan Hecht

Before You Lead

For the best experience in leading your group, it's very important to preview the introduction and both video teaching segments for session two on the DVD, plus look over the corresponding pages in *The Forgiveness of Jesus Participant's Guide*. Familiarize yourself with the session outline and gather the necessary materials. Also, if you haven't already done so, read the "For Starters" section on pages 7–9, which provides additional leader helps.

Session Outline

- I. Video Introduction (2 minutes)
- II. Bible Reading and Prayer (4 minutes)
- III. Video Teaching #1: Making Deeper Connections to the Bible (16 minutes)
- IV. Video Discussion #1 (15 minutes)
- V. Video Teaching #2: Connecting the Bible to Life (8 minutes)
- VI. Video Discussion #2 and Closing Remarks (15 minutes)

Video Introduction (2 minutes)

Play the video introduction for session two, filmed in Israel with series host Margaret Feinberg, which sets the stage for today's lesson.

Bible Reading and Prayer (4 minutes)

Read or have a volunteer read the Scripture passage noted on page 32 of the participant's guide, or together listen to the dramatized audio version on the DVD. Then pray that God would open each group member's heart to the message he has for them. You may also want to refer to the map and/or photo on the same page of the guide, which typically provides the geographical setting/location for the lesson.

Video Teaching #1: Making Deeper Connections to the Bible (16 minutes)

Ask group members to turn to the "Video Teaching Notes" section that begins on page 33, then play the first video teaching segment for session two, featuring teacher Susan Hecht. Encourage everyone that, just like in school, good note-taking generally results in better retention of the material.

Video Discussion #1 (15 minutes)

Pause the DVD and discuss the questions on pages 38–39 of the participant's guide. If your group has more than 8–10 members, you may want to divide into groups of 4 or 5 so that more people will be able to participate. (Do this for the subsequent discussion time as well.) Be sure to stop the discussion at the end of the allotted time. Remember, this outline is based on a 60-minute

session; adjust the number of minutes for your specific schedule.

Video Teaching #2: Connecting the Bible to Life (8 minutes)

Show Hecht's second video teaching segment for session two; the corresponding notes section is on pages 40-42 of the participant's guide.

Video Discussion #2 and Closing Remarks (15 minutes)

Wrap up by discussing the application questions on pages 43–44. Before you dismiss, encourage group members to work through as much of the "Making Deeper Connections in Your Own Life" section (pages 45–49) as they can before the next session.



Spiritual Sight

Jesus Heals a Man Born Blind (John 9:1-15, 34-41)

Dr. Gary Burge

Before You Lead

For the best experience in leading your group, it's very important to preview the introduction and both video teaching segments for session three on the DVD, plus look over the corresponding pages in *The Forgiveness of Jesus Participant's Guide*. Familiarize yourself with the session outline and gather the necessary materials. Also, if you haven't already done so, read the "For Starters" section on pages 7–9, which provides additional leader helps.

Session Outline

- I. Video Introduction (2 minutes)
- II. Bible Reading and Prayer (4 minutes)
- III. Video Teaching #1: Making Deeper Connections to the Bible (16 minutes)
- IV. Video Discussion #1 (15 minutes)
- V. Video Teaching #2: Connecting the Bible to Life (8 minutes)
- VI. Video Discussion #2 and Closing Remarks (15 minutes)

Video Introduction (2 minutes)

Play the video introduction for session three, filmed in Israel with series host Margaret Feinberg, which sets the stage for today's lesson.

Bible Reading and Prayer (4 minutes)

Read or have a volunteer read the Scripture passage noted on page 52 of the participant's guide, or together listen to the dramatized audio version on the DVD. Then pray that God would open each group member's heart to the message he has for them. You may also want to refer to the map and/or photo on the same page of the guide, which typically provides the geographical setting/location for the lesson.

Video Teaching #1: Making Deeper Connections to the Bible (16 minutes)

Ask group members to turn to the "Video Teaching Notes" section that begins on page 52, then play the first video teaching segment for session three, featuring teacher Gary Burge. Encourage everyone that, just like in school, good note-taking generally results in better retention of the material.

Video Discussion #1 (15 minutes)

Pause the DVD and discuss the questions on pages 58–59 of the participant's guide. If your group has more than 8–10 members, you may want to divide into groups of 4 or 5 so that more people will be able to participate. (Do this for the subsequent discussion time as well.) Be sure to stop the discussion at the end of the allotted time. Remember, this outline is based on a 60-minute

session; adjust the number of minutes for your specific schedule.

Video Teaching #2: Connecting the Bible to Life (8 minutes)

Show Burge's second video teaching segment for session three; the corresponding notes section is on pages 60–64 of the participant's guide.

Video Discussion #2 and Closing Remarks (15 minutes)

Wrap up by discussing the application questions on pages 65–66. Before you dismiss, encourage group members to work through as much of the "Making Deeper Connections in Your Own Life" section (pages 67–71) as they can before the next session.



Hope for Sinners

Jesus' Dinner Invitation (Matthew 9:9–13)

Dr. Scott Duvall

Before You Lead

For the best experience in leading your group, it's very important to preview the introduction and both video teaching segments for session four on the DVD, plus look over the corresponding pages in *The Forgiveness of Jesus Participant's Guide*. Familiarize yourself with the session outline and gather the necessary materials. Also, if you haven't already done so, read the "For Starters" section on pages 7–9, which provides additional leader helps.

Session Outline

- I. Video Introduction (2 minutes)
- II. Bible Reading and Prayer (4 minutes)
- III. Video Teaching #1: Making Deeper Connections to the Bible (16 minutes)
- IV. Video Discussion #1 (15 minutes)
- V. Video Teaching #2: Connecting the Bible to Life (8 minutes)
- VI. Video Discussion #2 and Closing Remarks (15 minutes)

Video Introduction (2 minutes)

Play the video introduction for session four, filmed in Israel with series host Margaret Feinberg, which sets the stage for today's lesson.

Bible Reading and Prayer (4 minutes)

Read or have a volunteer read the Scripture passage noted on page 74 of the participant's guide, or together listen to the dramatized audio version on the DVD. Then pray that God would open each group member's heart to the message he has for them. You may also want to refer to the map and/or photo on the same page of the guide, which typically provides the geographical setting/location for the lesson.

Video Teaching #1: Making Deeper Connections to the Bible (16 minutes)

Ask group members to turn to the "Video Teaching Notes" section that begins on page 75, then play the first video teaching segment for session four, featuring teacher Scott Duvall. Encourage everyone that, just like in school, good note-taking generally results in better retention of the material.

Video Discussion #1 (15 minutes)

Pause the DVD and discuss the questions on pages 80–81 of the participant's guide. If your group has more than 8–10 members, you may want to divide into groups of 4 or 5 so that more people will be able to participate. (Do this for the subsequent discussion time as well.) Be sure to stop the discussion at the end of the allotted time. Remember, this outline is based on a 60-minute

session; adjust the number of minutes for your specific schedule.

Video Teaching #2: Connecting the Bible to Life (8 minutes)

Show Duvall's second video teaching segment for session four; the corresponding notes section is on pages 81–83 of the participant's guide.

Video Discussion #2 and Closing Remarks (15 minutes)

Wrap up by discussing the application questions on pages 83–84. Before you dismiss, encourage group members to work through as much of the "Making Deeper Connections in Your Own Life" section (pages 85–88) as they can before the next session.



A Second Chance

Jesus Restores Peter (John 21:1–17)

Dr. Mark Strauss

Before You Lead

For the best experience in leading your group, it's very important to preview the introduction and both video teaching segments for session five on the DVD, plus look over the corresponding pages in *The Forgiveness of Jesus Participant's Guide*. Familiarize yourself with the session outline and gather the necessary materials. Also, if you haven't already done so, read the "For Starters" section on pages 7–9, which provides additional leader helps.

Session Outline

- I. Video Introduction (2 minutes)
- II. Bible Reading and Prayer (4 minutes)
- III. Video Teaching #1: Making Deeper Connections to the Bible (16 minutes)
- IV. Video Discussion #1 (15 minutes)
- V. Video Teaching #2: Connecting the Bible to Life (8 minutes)
- VI. Video Discussion #2 and Closing Remarks (15 minutes)

Video Introduction (2 minutes)

Play the video introduction for session five, filmed in Israel with series host Margaret Feinberg, which sets the stage for today's lesson.

Bible Reading and Prayer (4 minutes)

Read or have a volunteer read the Scripture passage noted on page 90 of the participant's guide, or together listen to the dramatized audio version on the DVD. Then pray that God would open each group member's heart to the message he has for them. You may also want to refer to the map and/or photo on the same page of the guide, which typically provides the geographical setting/location for the lesson.

Video Teaching #1: Making Deeper Connections to the Bible (16 minutes)

Ask group members to turn to the "Video Teaching Notes" section that begins on page 90, then play the first video teaching segment for session five, featuring teacher Mark Strauss. Encourage everyone that, just like in school, good note-taking generally results in better retention of the material.

Video Discussion #1 (15 minutes)

Pause the DVD and discuss the questions on pages 96–97 of the participant's guide. If your group has more than 8–10 members, you may want to divide into groups of 4 or 5 so that more people will be able to participate. (Do this for the subsequent discussion time as well.) Be sure to stop the discussion at the end of the allotted time. Remember, this outline is based on a 60-minute

session; adjust the number of minutes for your specific schedule.

Video Teaching #2: Connecting the Bible to Life (8 minutes)

Show Strauss's second video teaching segment for session five; the corresponding notes section is on pages 98–101 of the participant's guide.

Video Discussion #2 and Closing Remarks (15 minutes)

Wrap up by discussing the application questions on pages 101–102. Before you dismiss, encourage group members to work through as much of the "Making Deeper Connections in Your Own Life" section (pages 103–106) as they can before the next session.



Released to Forgive

Jesus Heals a Crippled Woman on the Sabbath (Luke 13:10–17)

Dr. Darrell Bock

Before You Lead

For the best experience in leading your group, it's very important to preview the introduction and both video teaching segments for session six on the DVD, plus look over the corresponding pages in *The Forgiveness of Jesus Participant's Guide*. Familiarize yourself with the session outline and gather the necessary materials. Also, if you haven't already done so, read the "For Starters" section on pages 7–9, which provides additional leader helps.

Session Outline

- I. Video Introduction (2 minutes)
- II. Bible Reading and Prayer (4 minutes)
- III. Video Teaching #1: Making Deeper Connections to the Bible (16 minutes)
- IV. Video Discussion #1 (15 minutes)
- V. Video Teaching #2: Connecting the Bible to Life (8 minutes)
- VI. Video Discussion #2 and Closing Remarks (15 minutes)

Video Introduction (2 minutes)

Play the video introduction for session six, filmed in Israel with series host Margaret Feinberg, which sets the stage for today's lesson.

Bible Reading and Prayer (4 minutes)

Read or have a volunteer read the Scripture passage noted on page 108 of the participant's guide, or together listen to the dramatized audio version on the DVD. Then pray that God would open each group member's heart to the message he has for them. You may also want to refer to the map and/or photo on the same page of the guide, which typically provides the geographical setting/location for the lesson.

Video Teaching #1: Making Deeper Connections to the Bible (16 minutes)

Ask group members to turn to the "Video Teaching Notes" section that begins on page 108, then play the first video teaching segment for session six, featuring teacher Darrell Bock. Encourage everyone that, just like in school, good note-taking generally results in better retention of the material.

Video Discussion #1 (15 minutes)

Pause the DVD and discuss the questions on pages 115-116 of the participant's guide. If your group has more than 8-10 members, you may want to divide into groups of 4 or 5 so that more people will be able to participate. (Do this for the subsequent discussion time as well.) Be sure to stop the discussion at the end of the allotted time. Remember, this outline is based on a

60-minute session; adjust the number of minutes for your specific schedule.

Video Teaching #2: Connecting the Bible to Life (8 minutes)

Show Bock's second video teaching segment for session six; the corresponding notes section is on pages 116–119 of the participant's guide.

Video Discussion #2 and Closing Remarks (15 minutes)

Wrap up by discussing the application questions on pages 119–120. Before you dismiss, encourage group members to complete the "Making Deeper Connections in Your Own Life" section (pages 121–124) in the coming days.


Rose Publishing

Bible Reference Made Easy

Rose Publishing produces easy-to-use Bible reference and Bible study titles. From pamphlets and wall charts to DVDs and reproducible Bible chart books, Rose Publishing produces quality products for your home, church, classroom, or Bible study.




Books




Rose Book of Bible Charts, Maps & Time Lines

The #1 Bible Reference Book! 9781596360228



Rose Then and Now® Bible Map Atlas

With full-color maps and clear plastic overlays. 9781596365346



Christian History Made Easy In 13 weeks

In 13 weeks gain a better understanding of church history. 9781596363281



Bible Overview

NEW! Make sense of the Bible at a glance! 9781596365698

Pamphlets



Christianity, Cults & Religions

The #1 cults and religions comparison pamphlet! 9789901981403




The Tabernacle

A fully-illustrated and full-color guide to the Tabernacle 9781890947996



Bible Time Line

Compare the Bible and world history side by side. Every Bible student needs this. 9789901983513



Feasts of the

Understand the Jewish roots of Christianity. 9781890947583






Christian History Made Easy

A study on the key people and events in Christian history. 9781596365261



Feasts of the

A six-session study on the Jewish feasts and roots of Christianity. 9781596364653



Christianity, Cults & Religions

A six-session group study on cults and religions. 9781596364271



The Tabernacle

An expert guided tour and explanation of a life size model of the Tabernacle. 9781596366381

Charts



Armor of God

The well-known Ephesians 6:10-18 illustrated on an easy-to-follow wall chart. 9789901982400



Bible Bookcase

A Sunday school classroom favorite, with all 66 books of the Bible. 9781890947248



Fruit of the Spirit

Encourage yourself or others to live by the Holy Spirit. 9781890947804



Tabernacle Cutaway

Get an inside look at the Tabernacle with this wall chart! 9781890947491

-PowerPoints®




TabernaclePresents the

Tabernacle with detailed slides and full-color illustrations. 9781890947743




Christ in the Passover

Discover the Jewish roots of the Lord's Supper. 9781596363670



Christian History Made Easy

12-sessions with over 350 slides on Christian history. 9781596363410



The Temple

Explore the temple built by King Solomon in the Old Testament.



www.rose-publishing.com

©2017 Rose Publishing, Inc. Bible Reference Made Easy More than 150 Bible reference charts and PowerPoints® available. Download a catalog and sign up for Free Rose Bible eCharts at www.rose-publishing.com





\$10 OFF

Any Rose Publishing or Aspire Press Order of \$50

> Enter Coupon Code 10D505

Not valid with any other offer.

Biblical Advice & Practical Help

What is the Hope for the Heart minibook series?

The Hope series features biblical help and practical advice from radio host June Hunt. In easy-to-read and concise minibooks, June covers a range of topics, from depression to forgiveness, providing the answers and scriptures that have helped countless people around the world.



Featured Titles



How to express and process your anger in a healthy, Godly way. ISBN 9781596366411



Conflict Resolution Provides biblical principles that lead to peace and reconciliation. ISBN 9781596366473



Forgiveness Learn how to express God's grace, and experience the freedom in releasing unforgiveness! ISBN 9781596366435



Depression Help yourself and others exchange despair for the true contentment found in Christ. ISBN 9781596366497



Verbal & Emotional Abuse Learn practical, Bible-based "how to's" for identifying

and overcoming the pain caused by abuse.

ISBN 9781596366459



Codependency Learn how to balance an unbalanced

relationship. ISBN 9781596366510

	Adultery	ISBN	9781	5963	66848	
	Alcohol & Drug Abuse					
	Anger	ISBN	9781	5963	66411	
	Anorexia & Bulimia	ISBN	9781	5963	69313	
	Bullying	ISBN	9781	5963	69269	
	Codependency					
	Conflict Resolution	ISBN	9781	5963	66473	
	Confrontation	ISBN	9781	5963	66886	
	Considering Marriage	ISBN	9781	5963	66763	
	Decision Making	ISBN	9781	5963	66534	
	Depression	ISBN	9781	5963	66497	
	Domestic Violence	ISBN	9781	5963	66824	
	Dysfunctional Family	ISBN	9781	5963	69368	
	Fear	ISBN	9781	5963	66701	
	Financial Freedom	ISBN	9781	5963	69412	
	Forgiveness	ISBN	9781	5963	66435	
	Friendship					
	Gambling	ISBN	9781	5963	66862	
	Grief	ISBN	9781	5963	66572	
	Guilt	ISBN	9781	5963	66961	
	Hope	ISBN	9781	5963	66558	
	Loneliness					
	Manipulation	ISBN	9781	5963	66749	
	Marriage					
	Overeating	ISBN	9781	5963	69467	
	Parenting	ISBN	9781	5963	66725	
	Perfectionism	ISBN	9781	5963	69214	
	Reconciliation	ISBN	9781	5963	68897	
	Rejection	ISBN	9781	5963	66787	
	Self-Worth	ISBN	9781	5963	66688	
	Sexual Integrity	ISBN	9781	5963	66947	
	Singleness	.ISBN	9781	5963	68774	
	Stress					
	Success Through Failure	ISBN	9781	5963	66923	
	Suicide Prevention					
	Verbal & Emotional Abuse	ISBN	9781	5963	66459	
and MORE!						



TUNE HUNT founded Hope for the Heart, a radio ministry aired on 900+ outlets worldwide. The program offers biblical hope and practical

HOPE FOR THE HEART BOARD OF REFERENCE:

Dr. Henry Blackaby (Blackaby Ministries International), Dr. Rick Warren (Saddleback Church), Dr. Tony Evans (The Urban Alternative), Joni Eareckson Tada (Joni and Friends), Kay Arthur (Precept Ministries International), Dr. David Jeremiah (Turning Point), Dr. Tim Clinton (American Association of Christian Counselors), Dr. Bruce Wilkinson (Bruce Wilkinson Ministries), Dr. Chip Ingram (Living on the Edge), Roger Staubach (SRS Real Estate Partners), Steve Arterburn (New Life Ministries), Vonette Bright (Campus Crusade for Christ), **Dr. Charles Stanley** (In Touch Ministries), **Zig Ziglar** (Ziglar Training Systems)



Enter Coupon Code 10D505 Not valid with any other offer.



www.aspirepress.com ©2017 Aspire Press, Christian Solutions to Life's Problems Christian counseling resources on life's tough issues. Sign up for free Inspirations at www.aspirepress.com

Help a Friend Pamphlets

by Joni Eareckson Tada

SERIES DESCRIPTION

The Help a Friend pamphlet series focuses on the first response by a caring friend to bad news about a loved one. Get equipped to be supportive and encouraging to the sufferer. Gain the confidence to reach out rather than avoid.

INSIDE PAGES



Each Quick-guide includes

- · Description of the struggles and how to help
- · What to say and what to avoid
- · Best Bible Verses for encouragement

What to say



Best Bible verses

Description of the struggles

What to avoid



AUTISM ISBN: 978-1-6286-2476-2 Code: 4165X

Retail MSRP: \$3.99


DISABILITY DISABILITY

ISBN: 978-1-6286-2475-5 Code: 4165X

Retail MSRP: \$3.99



ISBN: 978-1-6286-2474-8 Code: 4163X Retail MSRP: \$3.99



ISBN: 978-1-6286-2477-9 Code: 4166X Retail MSRP: \$3.99



In a joint effort with Joni and Friends and Tyndale Publishers, the Help a Friend pamphlet series is specially designed to accompany the October 2016 release of the **Beyond Suffering Bible**, the first study Bible to directly address those who suffer and the people who love and care for them.

Other Joni Eareckson Tada Titles



Making Sense of Suffering

Understand how God sees suffering and how ISBN 9781596365018



A Thankful Heart in a **World of Hurt**

Discover how to maintain a thankful heart in the midst of difficult circumstances. ISBN 9781596365070



Gaining a Hopeful Spirit

Learn how to rely on the hope promised in scripture. ISBN 9781596365131




God's Hand in Our Hardship

Seeing God's goodness in our lives at all times. ISBN 9781596365032



Where's My Miracle?

Learn what the scriptures say about healing and unanswered prayers. ISBN 9781596365094



Breaking the

Bonds of Fear Release yourself from fear and find freedom. ISBN 9781596365155



JONI EARECKSON TADA

Joni Eareckson Tada, the founder and Chief Executive Officer of Joni and Friends International Disability Center, is an international advocate for people with disabilities. A diving accident in 1967 left Joni Eareckson, then 17, a quadriplegic in a wheelchair, without the use of her limbs. After two years of rehabilitation, she emerged with new skills and a fresh determination to help others in similar situations. Joni has written over 50 books and numerous magazine articles. She was inducted into the Christian Booksellers' Association's Hall of Honor in 1995 and received the Gold Medallion Lifetime Achievement Award in 2003 from the Evangelical Christian Publishers Association.



Enter Coupon Code 10D505 Not valid with any other offer.



www.aspirepress.com ©2017 Aspire Press, Christian Solutions to Life's Problems Christian counseling resources on life's tough issues. Sign up for free Inspirations at www.aspirepress.com

Save 20% on Hope for the Heart Bible Studies!

Experience the peace that comes from applying God's Word to every situation with June Hunt's **Hope for the Heart Bible Study** series. Based on the bestselling Hope for the Heart series (over 1 million copies sold), these 6-session Bible studies give biblical hope and practical help along with life applications and discussion questions for everyday issues.






Check out the entire series:



Choosing Forgiveness Bible Study

9781628623840




Dealing With Anger Bible Study

9781628623871



Overcoming Depression Bible Study

9781628623901




Understanding Verbal And Emotional Abuse Bible Study

9781628623932



Handling Stress Bible Study

9781628623963



Finding Self-Worth In Christ Bible Study

9781628623994



\$9.99 each. 112 pages. 6"x9" Paperback. Perfect for small groups, Bible study, and individual use.

Key Features:

- **Digs into Scripture:** Find out what the Bible says about causes, characteristics, God's purposes, and more.
- **Practical:** Includes reflection questions, journaling, study guide, quizzes, and practical steps you can take each day.
- **Relatable:** It shares real stories and answers tough questions.
- Anyone Can Lead It! Includes leader tips and step-by-step guide.



Author and counselor, **June Hunt** is founder of Hope For The Heart, a ministry that changes lives with resources translated into 30+ languages on 6 continents. She hosts two national radio programs, including *Hope In The Night*, featuring live call-in counseling. Her 100-topic *Biblical Counseling Library* provides biblical hope and practical help for today's problems.

Save 20% on Your Next Hope for the Heart Bible Study Use Coupon Code: GoHFTH17

Redeem on <u>www.rose-publishing.com</u>. Offer cannot be combined with our sales, promotions, or discounts.


Offer good on your entire purchase of any of the Hope for the Heart studies shown above.

RoseKidz

Kids Instant Bible Lessons & Activities!

RoseKidz is the children's division of Rose Publishing, producing age-graded, fully-reproducible Bible lessons and activities that reinforce Christian teachings, Bible stories, and Scripture in the lives of little ones! Perfect for Sunday school, homeschool, and children's church.

Reproducible Bible Lessons



Instant Bible Lessons for Toddlers (Jesus Is My Friend) Get toddlers in to Bible learning! 9781584110361



Instant Bible Lessons (Bible Truths) Meaningful, fun Bible lessons on prayer! Ages 5-10. 9781885358288



Instant Bible Lessons Preteen (Rock Solid Faith) 8 all-inclusive lessons, with over 60 activities! 9781584110743



More! Instant Bible Lessons (Jesus' Disciples) Over 60 hands-on activities in 8 lessons, perfect for ages 5-10. 9781584110170

5-Minute Sunday School Activities



5-Minute Sunday School Activities (God is Great) Quick and readyto-use activities to teach about God! 9781584111009



5-Minute Sunday School Activities (Built on a Rock) Fun activities to teach kids about the Early Church! 9781584110996



5-Minute Sunday School Activities (Forever Faithful) Grow your kids' faith with these fun quick-prep activities! 9781584111016




5-Minute Sunday School Activities for Preschoolers (Jesus Shows Me) Teach little ones about the miracles of Jesus! 9781584110477

Kids Bible Stories, Crafts, and Puzzles, and more!



Bible Stories About Jesus --Ages 2-3 Teach little ones about Jesus' life with over 80 fun hands-on activities! 9780937282045



Teaching Children Memory Verses -- Ages 4-5 Exciting projects and crafts to get the Word of God into hearts and minds! 9781584110644



52 Games That Teach the BibleTeach on topics
like prayer and
evangelism with
52 activities, crafts
and games!
9780937282649



Bible Crafts on a Shoestring Budget -- Paper Plates and Cups Exciting budgetfriendly crafts to teach about God! 9781584110026

Girls Devotionals



God and Me!

Volume 2

Volume 1

Ages 2-5 9781885358615 Ages 6-9 9781885358608 Ages 10-12 9781885358547

Ages 2-5 9781584110545 Ages 6-9 9781584110552 Ages 10-12 9781584110569

 Volume 3

 Ages 2-5
 9781584110910

 Ages 6-9
 9781584110927

 Ages 10-12
 9781584110934

Boys Devotionals



Gotta Have God

Volume 1

Ages 2-5 9781885358967 Ages 6-9 9781885358974 Ages 10-12 9781885358981

Volume 2

Ages 2-5 9781584110576 Ages 6-9 9781584110583 Ages 10-12 9781584110590 Volume 3

Ages 2-5 9781584110965 Ages 6-9 9781584110972 Ages 10-12 9781584110989

Kids Fiction



Bill the Warthog

Attack of the Mutant Fruit 9781584110781
Battle of the Bands 9781584111597
Bogus Mind Machine 9781584110804
Box Office Bill 9781584111412
Case of the Campfire Caper 9781584110811

Full Metal Trench Coat 9781584110682 Guarding the Tablets 9781584110736 King Con 9781584110941 Quest for the Temple 9781584110798

Time Crashers

 Viking Attack
 9781584111351

 Fire on the Mountain
 9781584111450

 Blackbeard's Revenge
 9781584111573

RSEKIDZ

www.rosekidz.com

©2017 RoseKidz, Instant Bible Lessons and Activities

More than 150 Bible reference charts and PowerPoints® available.

Download a catalog and sign up for Free Kids Bible Lessons at

www.rosekidz.com





\$10 OFF

Any Rose Publishing or Aspire Press Order of \$50

> Enter Coupon Code 10D505

Not valid with any other offer.